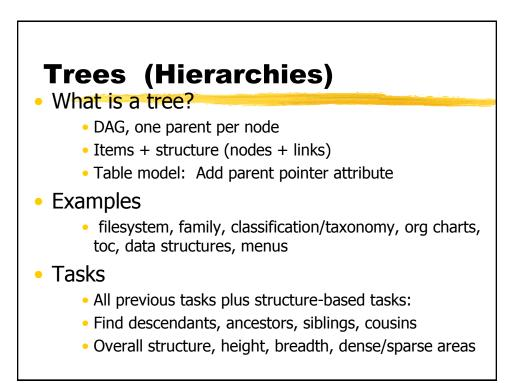
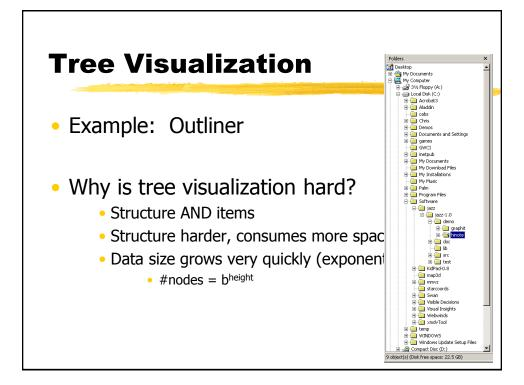
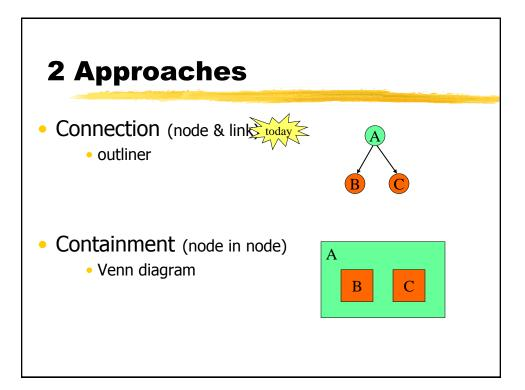
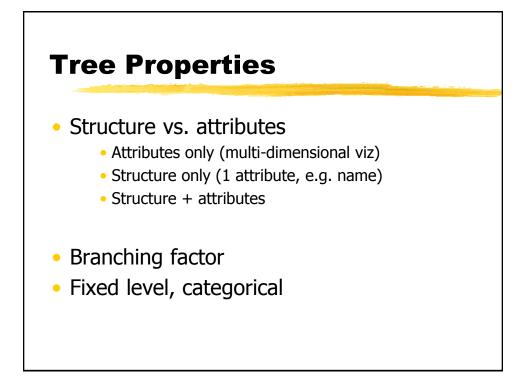
### **Visualisation of Trees**

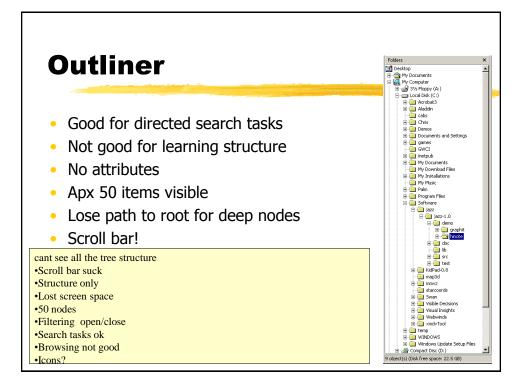
### Jean-Daniel Fekete INRIA Saclay – Île-de-France Projet AVIZ



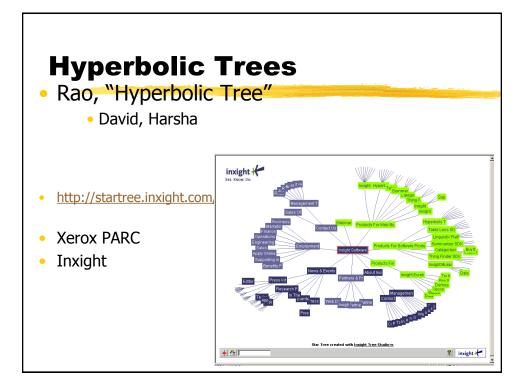





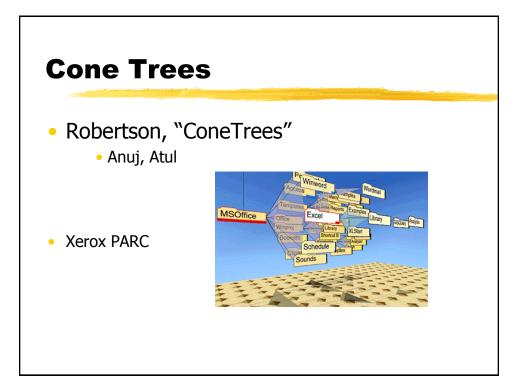


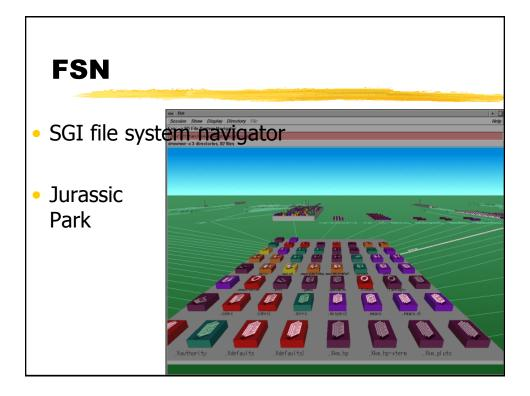


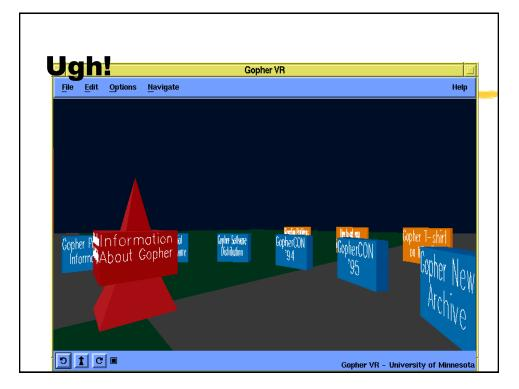
1	🕄 Mac 05 9 🗉 🗉					
	35 items, 22,13 GB available					
Name	Date Modified	Size Kind		р	1	
Academic	Today, 10:05 AM	- folder		Brand	ching fac	tor:
🕽 🕅 Apple Extras	Monday, August 21, 2000, 2:50 PM	— folder	2222		0	and the second
Applications	Tuesday, February 20, 2001, 9:29 AM	— folder				
Assistants	Thursday, August B, 2000, 1:00 AM	— folder	8	——Smal	1	
Development	Friday, February 16, 2001, 4:53 PM	— folder	+	——Sinai	1	
🕽 😋 Documents	Yesterday, 3:36 PM	— folder				
Faculty Activity Report	Wednesday, February 21, 2001, 11:0	— folder				
🕽 🧃 Industry	Monday, January 15, 2001, 9:29 AM	— folder		large		
🗢 🐚 Internet	Wednesday, November 29, 2000, 10	— folder		large		
About Internet Access	Friday, May 19, 2000, 3:00 PM	B K. Simple	Text read-only d			
🕅 Internet Alias	Thursday, August 3, 2000, 1:04 AM	4 K alias				
Internet Applications	Thursday, December 7, 2000, 11:27 AM	— folder	8	1		
Claris Emailer Folder	Tuesday, September 12, 2000, 4:14 PM	- for '	irab File Edit Windo	www. Males	4	
EarthLink TotalAccess <sup>IN</sup>	Thursday, August 3, 2000, 12:55 AM	— fc	arab File Edit Willdo	w neip		
xodus 7.1	Thursday, February 17, 2000, 11:55 AM	— ft				
Internet Explorer 5	Thursday, September 21, 2000, 11:3	— fc	000	F	inder	
Visit Folder	Thursday, November 9, 2000, 4:01 PM	- ft	1.4 GB available, 17 items	( Utilities	101	(:: = m)
Microsoft Internet Self-Repair	Thursday, August 3, 2000, 12:54 AM	— fc	Applications	AddressBook	Aladdin	
Mozilla Folder	Wednesday, November 15, 2000, 9:5	— fc	Documents	Calculator	Apple System Profi	
> ₽netscape Communicator™ Folder	Wednesday, September 13, 2000, 11:	— fc	📁 Library	@ Classic	Assistant	
Outlook Express 5.02 Folder	Thursday, August 3, 2000, 12:54 AM	- fc	Ø Mac OS 9 Ø QuickTime™ Folde	① Clock GrabBag	Console Disk Copy	000
teinet folder	Sunday, January 3, 1999, 7:43 PM	— fc	System	Internet Explorer	Disk Utility	A.
🥭 Internet Explorer	Thursday, August 3, 2000, 1:04 AM	4 K al	Temporary Items	🖾 Key Caps	C Grab	6
🖓 Internet Setup Assistant	Thursday, August 3, 2000, 1:04 AM	4 K al	📁 Users	😹 Mail	Help Viewer	- 0
Internet Utilities	Monday, January 29, 2001, 4:48 PM	— fc		Music Player	Installer Keychain Access	Kind: Application
MacNFS	Friday, September B, 2000, 1028 AM	— fc		2 PPP Connect	Multiple Users	Size: 660 K8 Created: 10/25/00
🐲 Microsoft Outlook Express	Thursday, August 3, 2000, 1:04 AM	16 K al		Se Preview	Ø NetInfoManager	Modified: 9/1/00
Mozilla f	Tuesday, October 17, 2000, B:04 AM	— rc	fc	QuickTime Player	Print Center	
₩ Netscape Communicator™	Monday, October 16, 2000, 3:47 PM	4 Kal		Stickies	Script Editor	
Public/Demos	Monday, February 19, 2001, 3:47 PM	— ft		System Preference	👌 Software Update	
Research	Friday, February 16, 2001, 4:53 PM	— fc		TextEdit	Terminal	
Service	Friday, February 16, 2001, 4:31 PM	— te		📁 Utilities		
System Folder	Wednesday, February 21, 2001, 10:3	— fc				
🕽 🐧 Utilities	Thursday, December 7, 2000, 8:02 AM	- fi	+( E			3+ 1
Web Pages	Thursday, August 3, 2000, 12:56 AM	- fr				

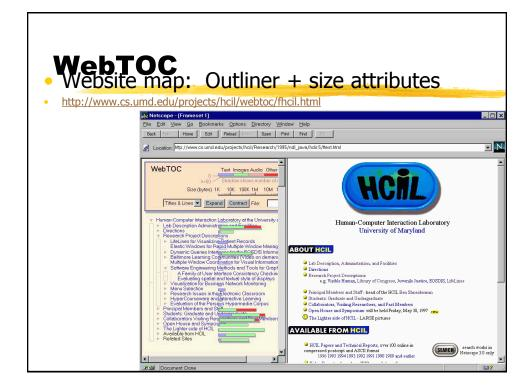


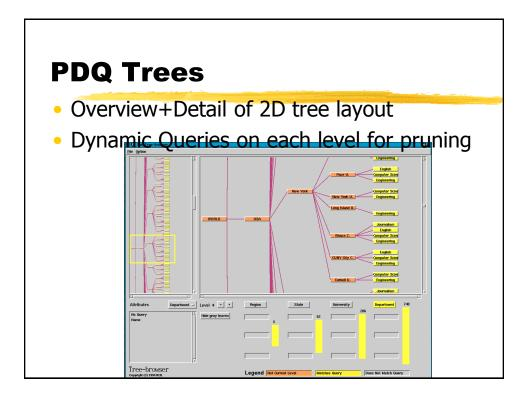


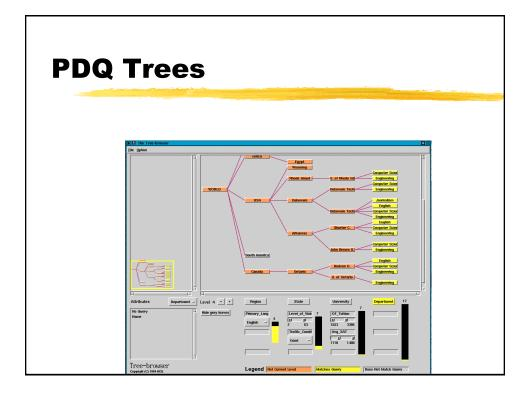


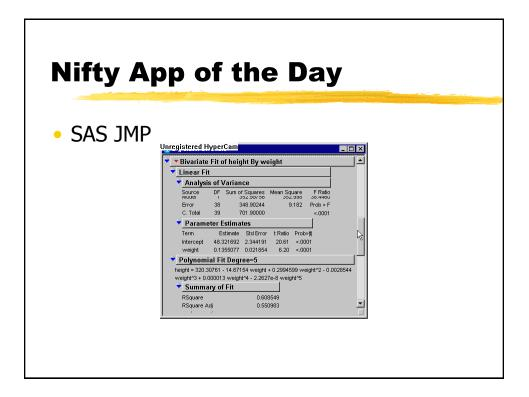


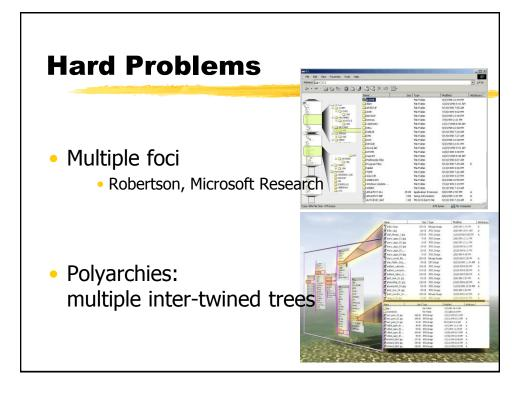


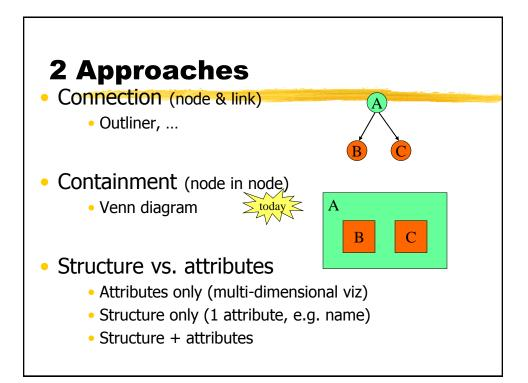


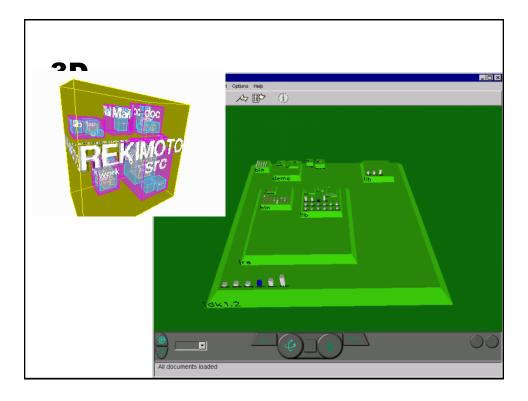


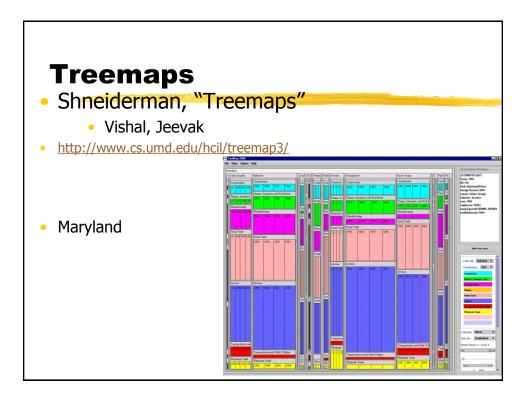


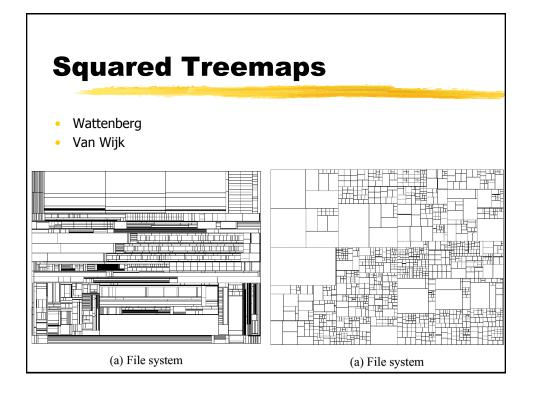


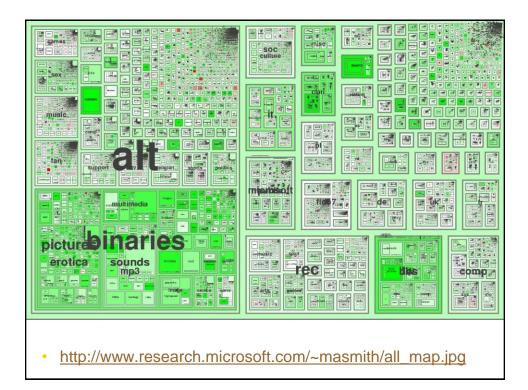








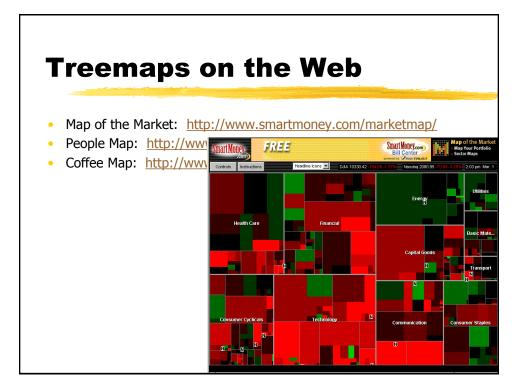


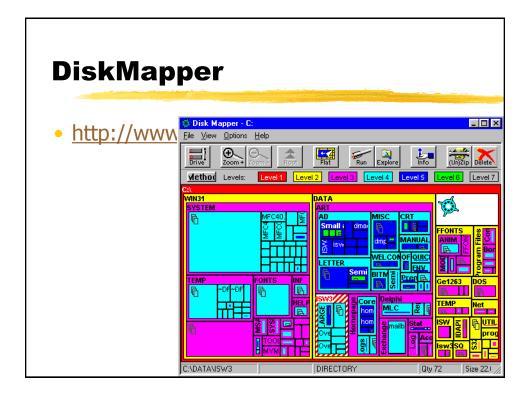


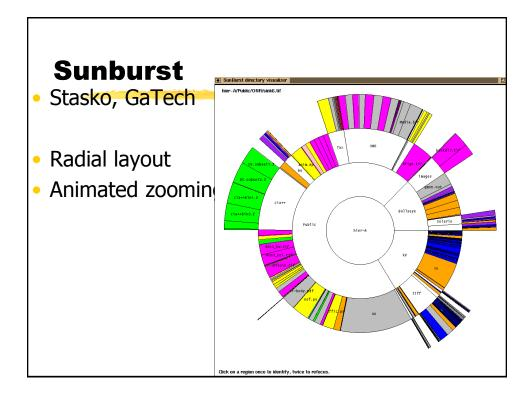


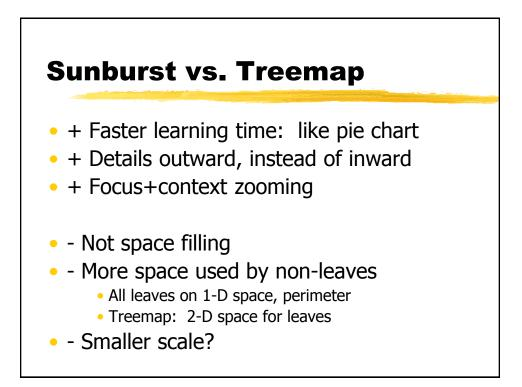






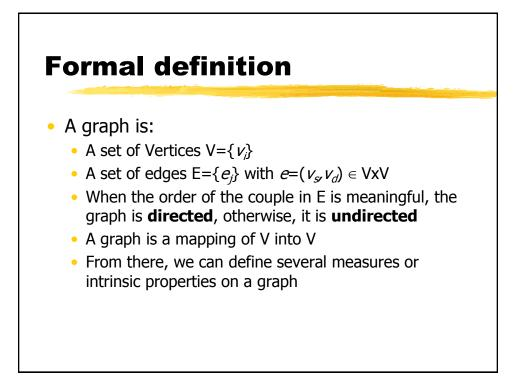






# **Network Visualization**

Jean-Daniel Fekete INRIA Saclay – Île-de-France

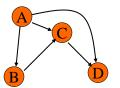




- From a graph structure, we can compute the following properties:
  - Degree (input/output) of a vertex
  - Distance between two vertices (min number of hops from one to the other)
  - Connected components (weak/strong)
  - Diameter
  - Centrality of a vertex
  - Density of a graph



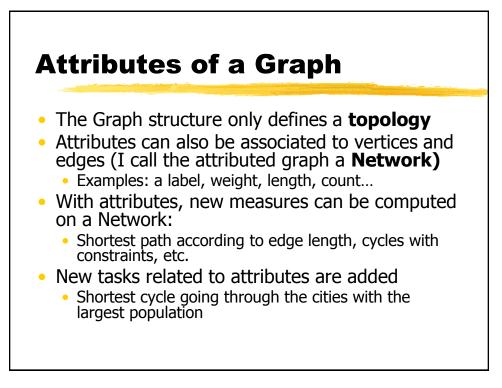
- Node Link Diagram
  - A node represents a vertex
  - A link represents an edge
- Adjacency Matrix
  - A line is a (source) vertex
  - A column is a (destination) vertex
  - A the intersection, the cell represents the edge

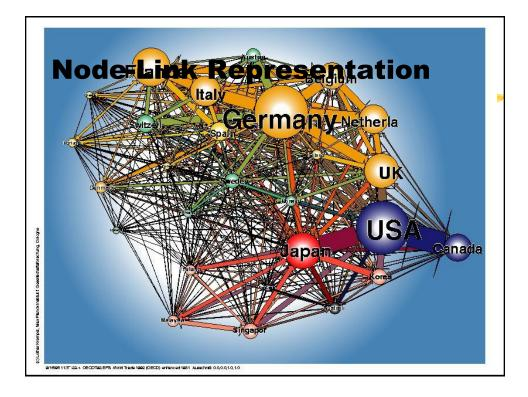


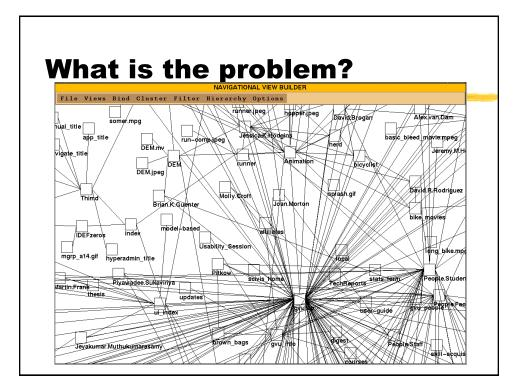
/	А	В	С	D
А		Х	Х	Х
В			Х	
С				Х
D				

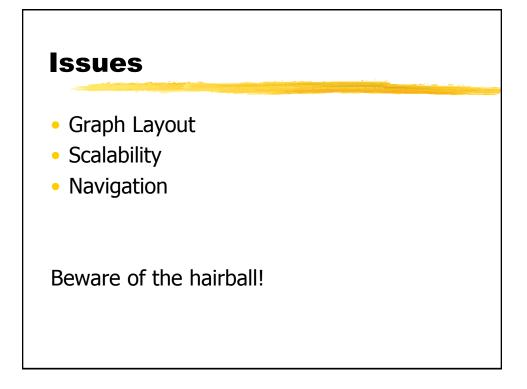
# Examples of Tasks on Graphs

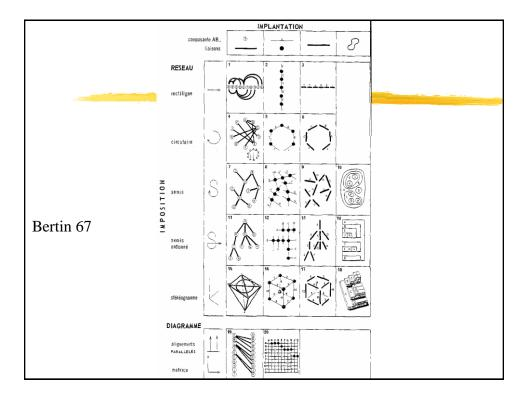
- The main tasks related to graphs are:
  - Vertices: find their degree, if they are isolated (degree=0), source only (no incoming edge), sink (no outgoing edges), neighbors
  - Paths: shortest paths, all paths, cycles
  - Sub-Graph: connected components, etc.
- The list is unbounded, all the application domains add more useful tasks. However, there is a bounded list of very generic tasks.




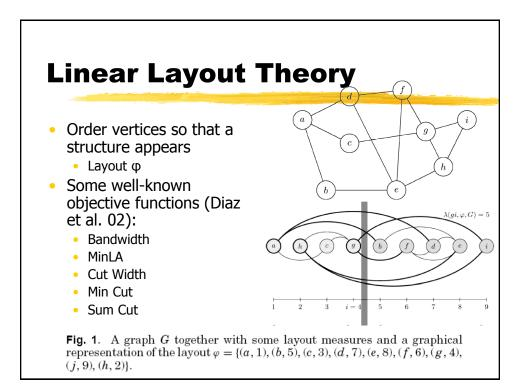


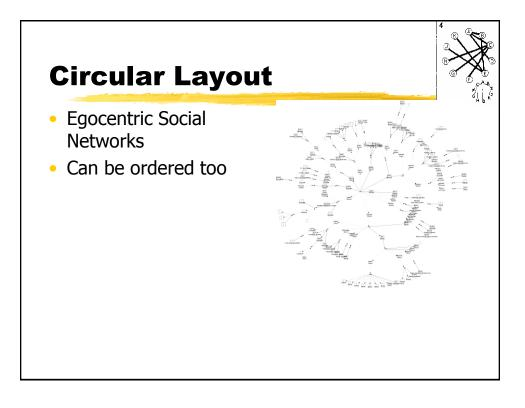


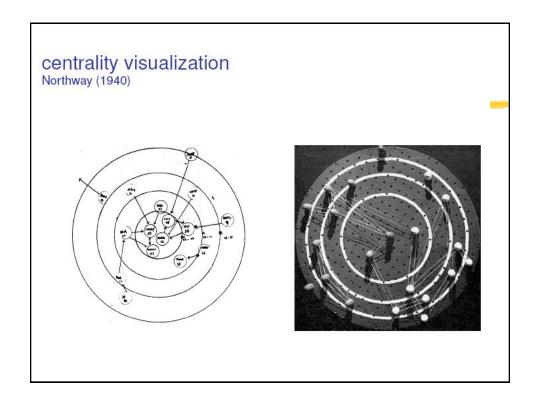


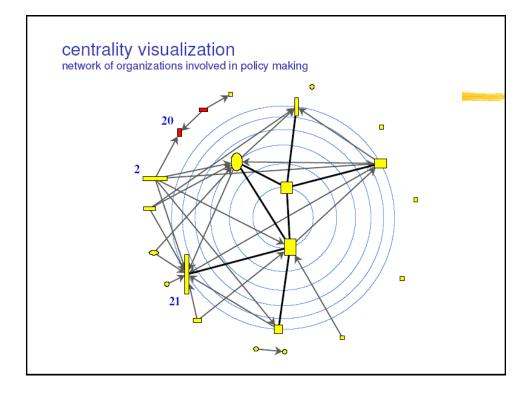





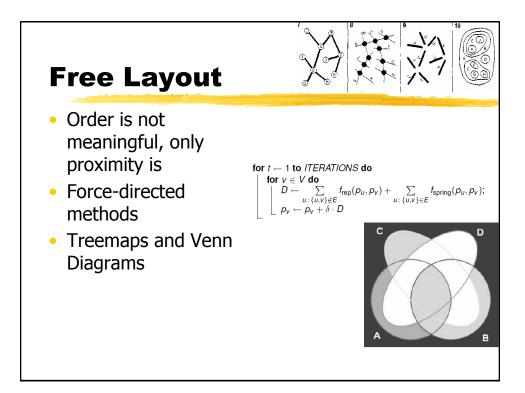


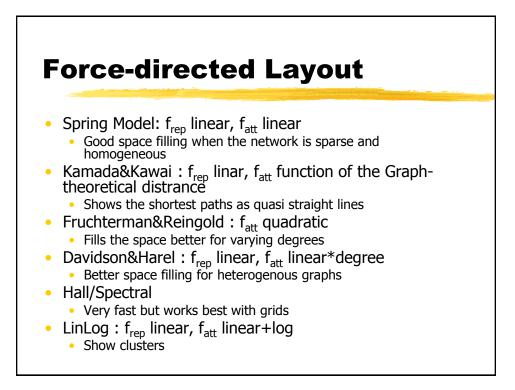


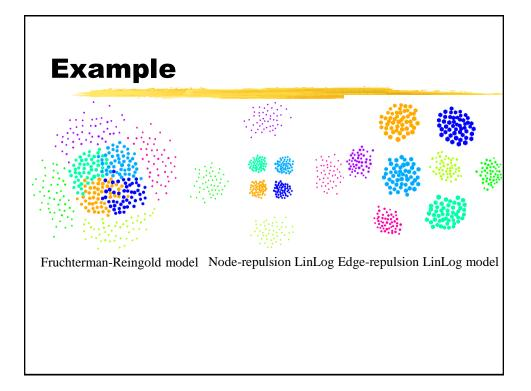


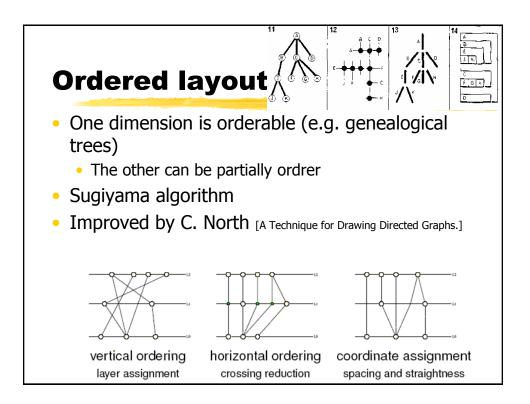


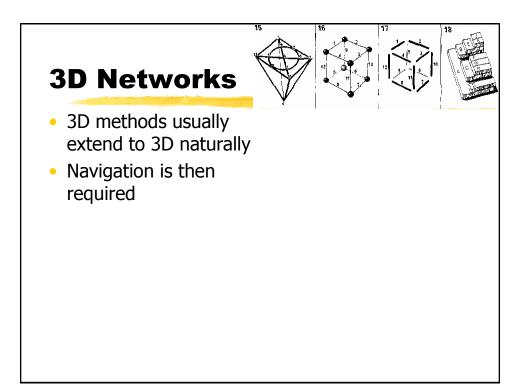


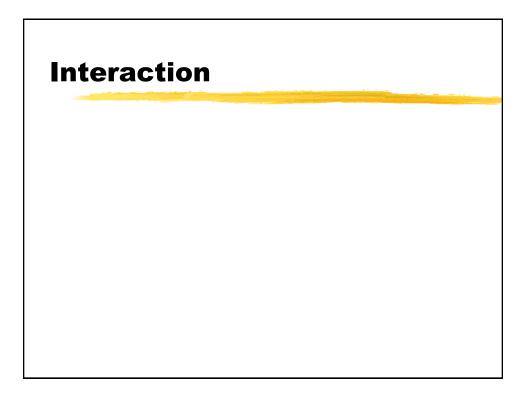





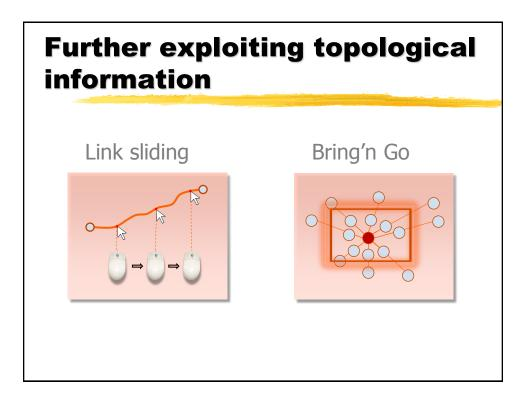


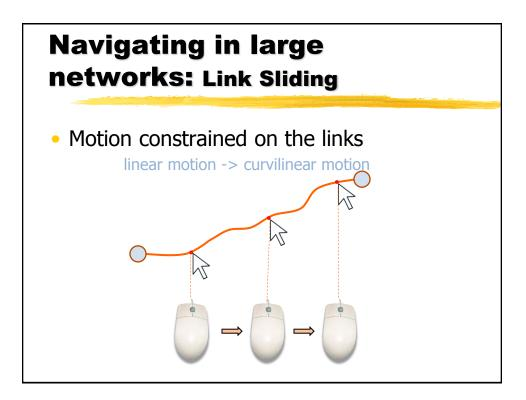


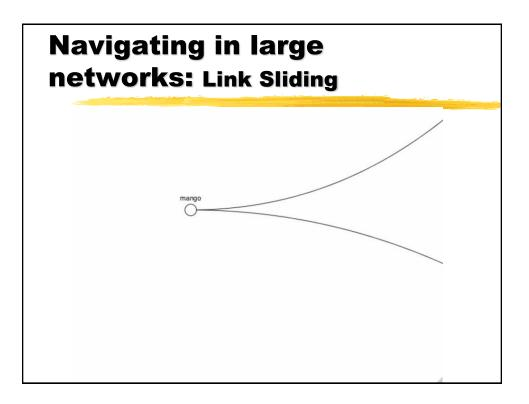


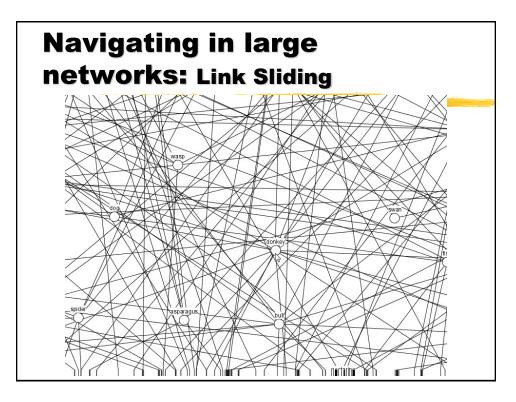


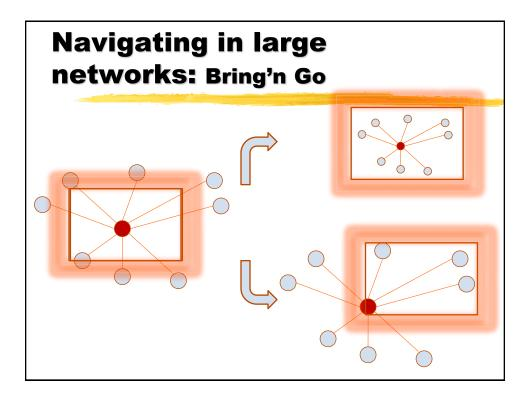


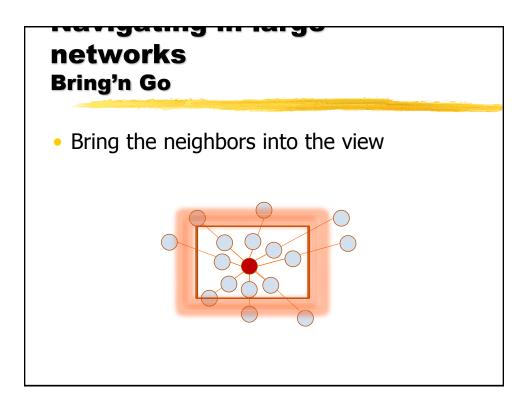


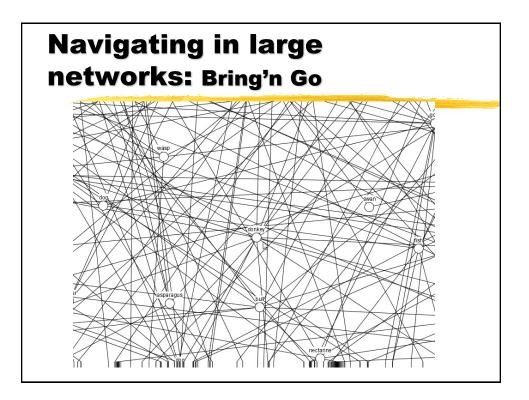


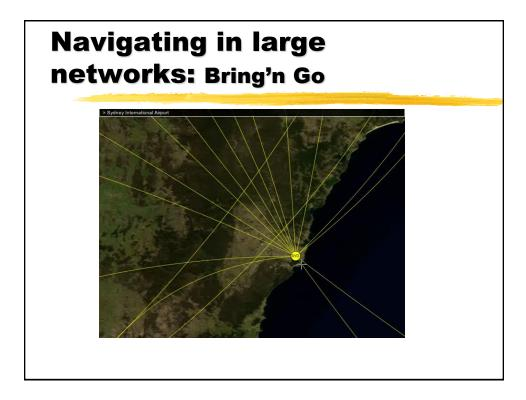


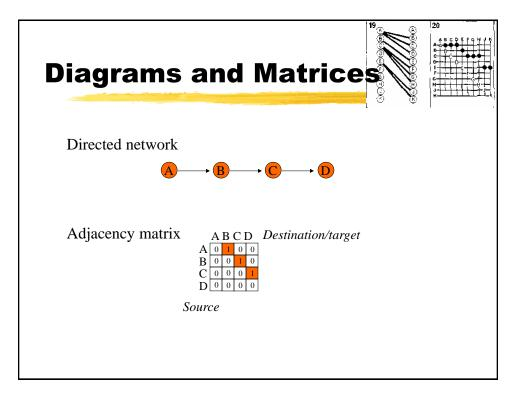


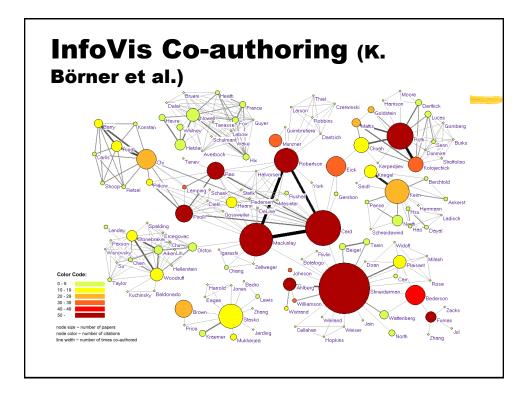





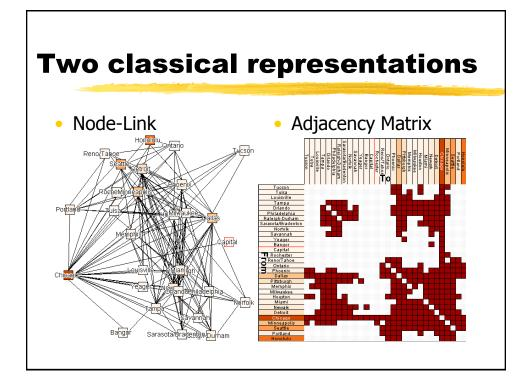


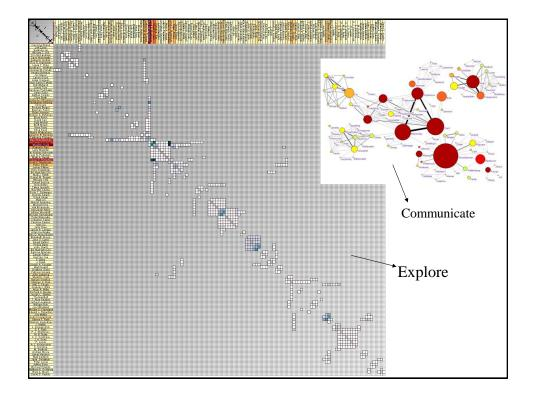


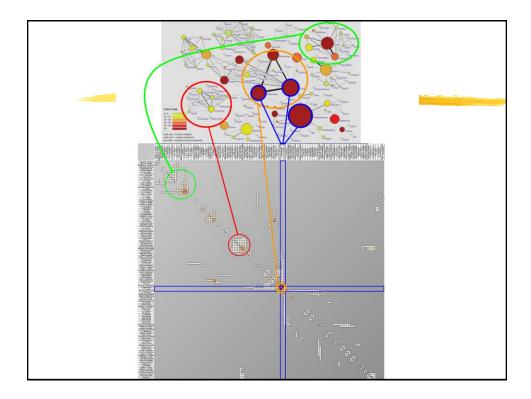


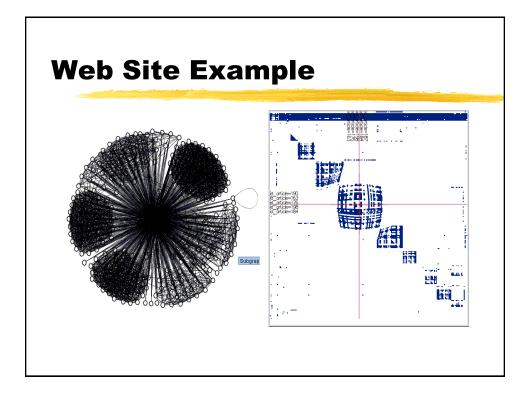















### **Controlled Experiment: Node Link Diagrams vs. Adjacency Matrices**

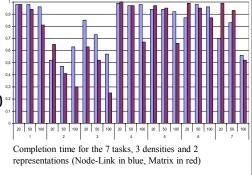
- The Tasks:
- Tasks related to the overview
  - Number of vertices
  - Number of arcs
- Tasks related to graph elements

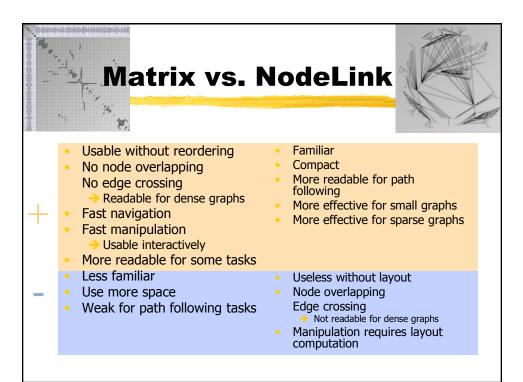
  - Finding an element (a vertex, a link) Finding the most connected vertex (a central actor, a pivot, a hub)
  - Finding a common neighbor
  - Finding a path
  - Random graphs (3 sizes et 3 densities)
- 2 representations: Node-Link + Matrix
- **Results:**
- Node-link diagrams are preferable for small sparse graphs (20 vertices)

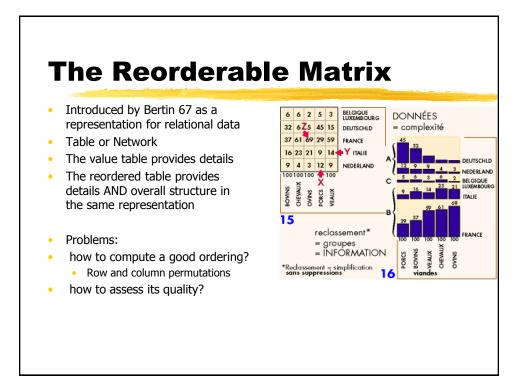
Matrices are more readable wrt dense graphs and medium/large graphs ( > vertices) wrt the selected tasks, except path finding > 20

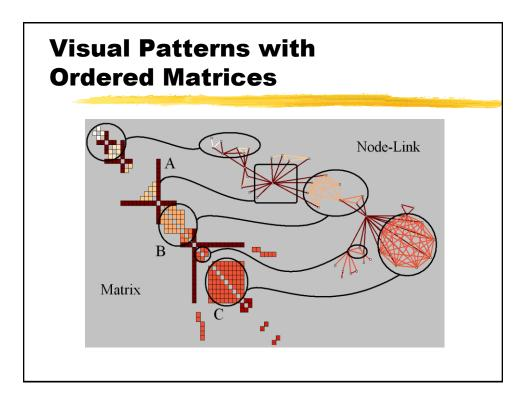
#### **References:**

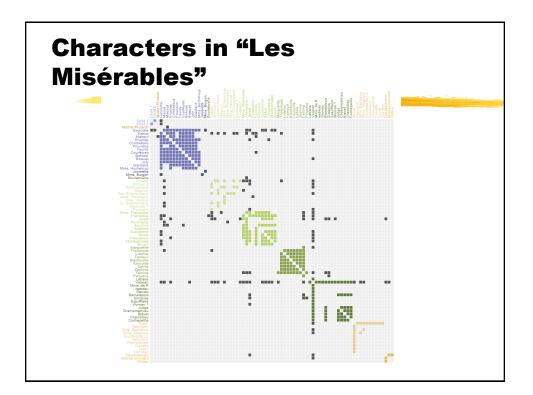
Mohammad Ghoniem, Jean-Daniel Fekete and Philippe Castagliola Readability of Graphs Using Node-Link and Matrix-Based Representations: Controlled Experiment and Statistical Analysis, Information Visualization Journal, 4(2), Palgrave Macmillan, Summer 2005, pp. 114-135

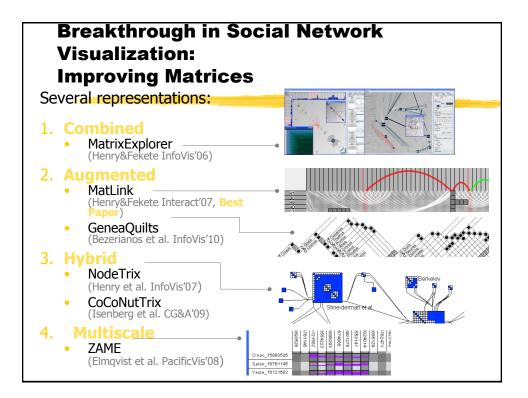


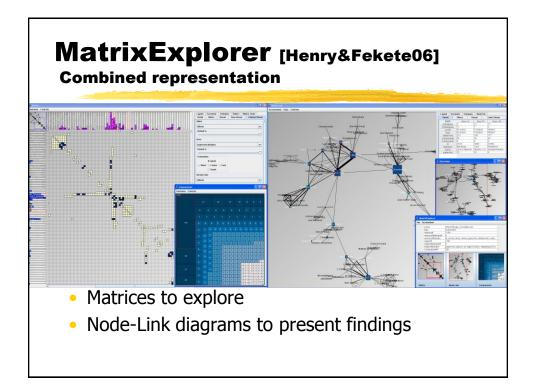


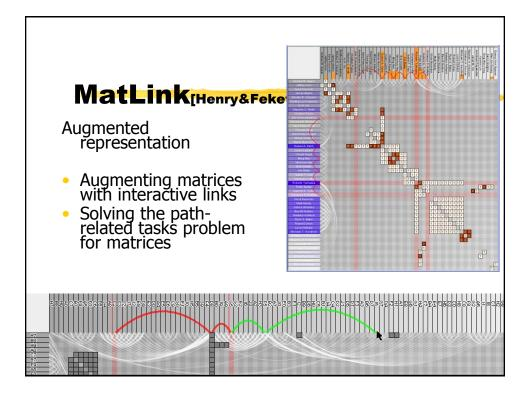






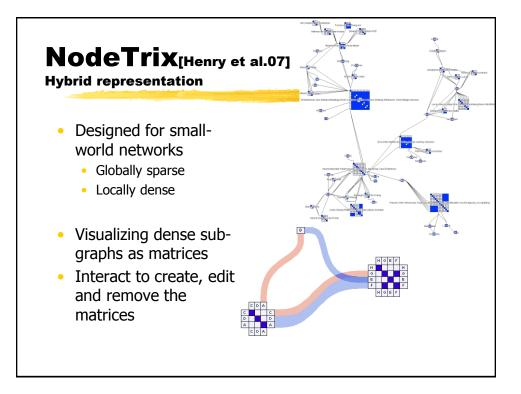




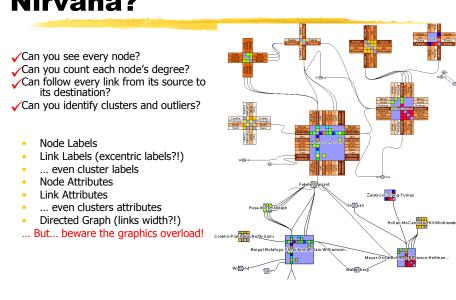


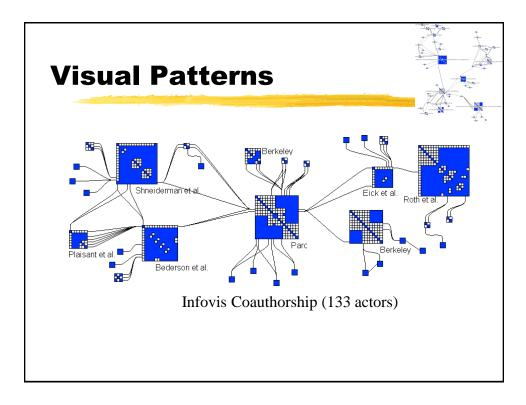
# MatLink significantly improves matrices

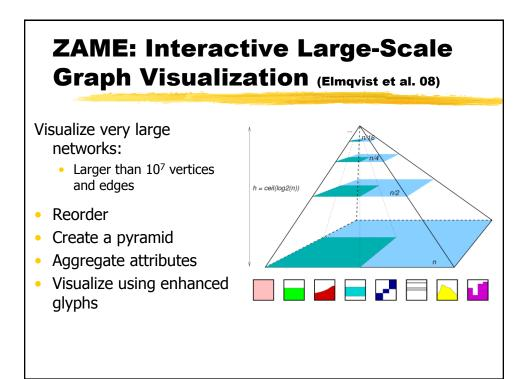
Controlled experiment • SCORE COMPLETION TIME • 3 vis. x 6 datasets x 5 tasks Matrix , Node-Link, MatLink Data: From almost-trees To complete-graphs MatLink MAT NL MatLink MAT NL Including small-world networks Tasks: 1. CommonNeighbour, MatLink MAT D NL ERRORS 2. ShortestPath, 3. MostConnected, 4. ArticulationPoint, 5. LargestClique

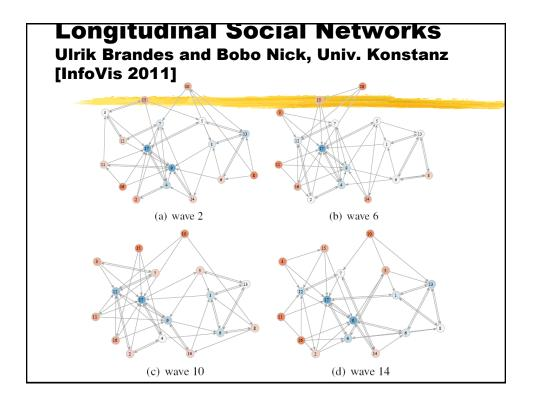


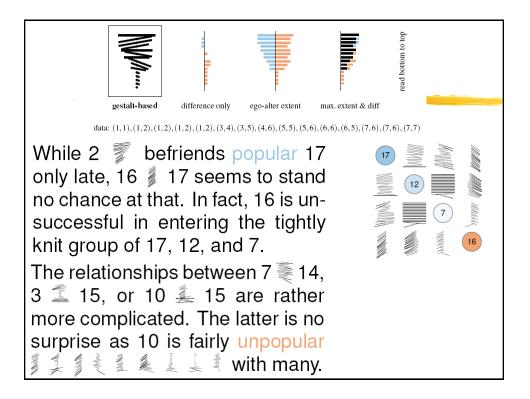
# NodeTrix: the NetVis Nirvana?




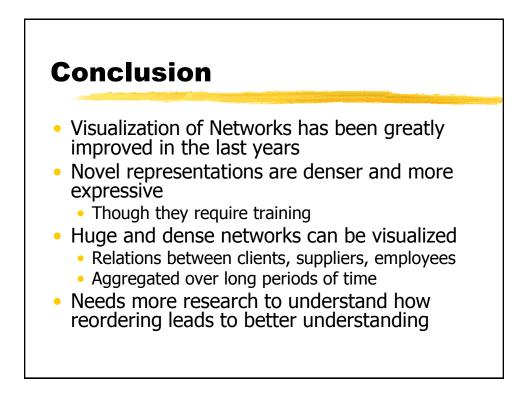












## Challenges

- Exploring Very Large / Very Dense Networks
- Linking Exploration and Modeling
- Reordering Methods for Matrices
  - What is a good order and why?
  - Orderings for directed graphs
  - Multi-Scale Ordering (top-down methods)

